

ECU-SF, EXH-SF and EXH-S Technical Data Low Lift Pallet Trucks with Driver's Stand-on Platform

ECU-SF 20

EXH-SF 20/Li-Ion

EXH-SF 25/Li-lon

EXH-S 20/Li-lon

EXH-S 25/Li-Ion





first in intralogistics

ECU-SF, EXH-SF and EXH-S Low Lift Pallet Trucks with Driver's Stand-on Platform Innovation in motion

	1.1	Manufacturer				STILL	STILL	STILL	STILL	
	1.2	Manufacturer's type designation				ECU-SF	EXH-SF 20/Li-lon	EXH-SF 25/Li-lon	EXH-S 20/Li-Ion	
Features		Platform type				Hinged stand-on platform	Hinged stand-on platform	Hinged stand-on platform	Rear access/backrest/side access	
	1.3	Drive				Electric	Electric	Electric	Electric	
	1.4	Operation				Standing/pedestrian	Standing/pedestrian	Standing/pedestrian	Standing	
Fe	1.5	Capacity/load		Q	kg	2000	2000	2500	2000	
	1.6	Load centre distance		С	mm	600 ¹	600	600	600	
	1.8	Load distance		Х	mm	872 ²	895 ²	895 ²	905 ² 1408 ²	
	1.9	Wheel base		у	mm	1304	1408 ²	1408 ²		
Weights	2.1	Service weight (incl. battery)			kg	654	875	875	870	
	2.2	Axle load, laden	drive end/load end		kg	1676/978	983/1920	983/1920	1175/1695	
	2.3	Axle load, unladen	drive end/load end		kg	575/79	710/165	710/165	720/150	
	3.1	Tyres				Polyurethane	Polyurethane	Polyurethane	Polyurethane	
SIC.	3.2	Tyre size	drive end		mm	Ø 230 x 75	Ø 230 x 90	Ø 230 x 90	Ø 230 x 90	
Tyres/chas	3.3	Tyre size	load end		mm	Ø 85 x 90 (Ø 85 x 90) ¹	Ø 85 x 110 (Ø 85 x 85) 1	Ø 85 x 110 (Ø 85 x 85) 1	Ø 85 x 110 (Ø 85 x 85) ¹	
es/c	3.4	Support rollers	drive end		mm	2x Ø 100 x 40	2x Ø 125 x 60	2x Ø 125 x 60	2x Ø 125 x 60	
Tyn	3.5	Number of wheels (x = driven)	drive end/load end			1x-2/2	1x + 2/4	1x + 2/4	1x + 2/2(1x + 2/4)	
	3.6	Tread	drive end/load end	b10/b11	mm	398/485	502/380	502/380	502/380	
	4.4	Lift		h ₃	mm	135	125	125	125	
	4.8	Standing height (platform)		h ₇	mm	170	220	220	220	
	4.9	Tiller handle height in driving position	min./max.	h ₁₄	mm	1145/1342	1210/1440	1210/1440	1030/1115	
	4.15	Fork height, lowered		h ₁₃	mm	85	86	86	86	
	4.19	Overall length	platform closed/open	l1	mm	1854/2180	1957/2395 5	1957/2395⁵	2320 6, 7	
ons	4.20	Length including fork backs	platform closed/open	l ₂	mm	704/1030	800/1238 5	800/1238 5	1170 6, 7	
ensi	4.21	Total width		b1	mm	710	720	720	720	
im	4.22	Fork dimensions	DIN ISO 2331	s/e/l	mm	50/162/1150	55/165/1150	55/165/1150	55/165/1150	
	4.25	Overall fork width		b5	mm	560	560	560	560	
	4.32	Ground clearance, centre of wheel base		m ₂	mm	33	30	30	35	
	4.34	Working aisle width with 800 x 1200 pallet lengthways	platform open	A _{st3}	mm	2622 ²	2844 ^{2, 5}	2844 ^{2,5}	2793 ^{2, 5}	
	4.34.1	Working aisle width with 1000 x 1200 pallet crossways	platform open	A _{st}	mm	2703 ²	2926 ^{2, 5}	2926 2, 5	2876 ^{2, 5}	
	4.35	Turning radius	platform open	Wa	mm	1904 ²	2140 ^{2,5}	1700/2140 ^{2,5}	2095 ^{2, 6, 8}	
0	5.1	Travel speed	laden/unladen		km/h	6/6 (7.5) ³	6/6 (8/8, 10/10)4	10/12 (10/14)4	8/8 (10/12)4	
Performance	5.2	Lifting speed	laden/unladen			0.034/0.045	0.05/0.06	0.05/0.06	0.036/0.046	
Ű	5.3	Lowering speed	laden/unladen		m/s	0.045/0.045	0.1/0.08	0.1/0.08	0.09/0.089	
Perfo	5.8	Max. gradeability	laden/unladen		%	0.7/10.2	12/20	12/20	13/20	
	5.10	Service brake				Electromagnetic	Electromagnetic	Electromagnetic	Electromagnetic	
	6.1	Drive motor, rating S2 60 min			kW	1.2	2.3	3.0	3.0	
tine	6.2	Lift motor, rating at S3 15%			kW	2.2	2.2	2.2	1.2	
Electric engine	6.3	Battery according to DIN 43531/35/36; A, B, C, no				DIN 43535 B	DIN 43535 3PzS	DIN 43535 3PzS	DIN 43535 3PzS	
	6.4	Battery voltage/nominal capacity K₅				24/250	24/375	24/375	24/375 // Li-Ion 24/410	
	6.5	Battery weight ±5% (depends on make)			kg	220	290	290	290	
	6.6	Energy consumption according to VDI cycle			kWh/h	1.06	0.45	0.5 (0.56) 4	0.43	
sc.	8.1	Drive control				Pulse control	AC control	AC control	AC control	
Ξ	8.4	Sound level at driver's ear			dB(A)	<70	62	62	69	

¹ With tandem load rollers

² Elevated initial lift, lowered initial lift +70 mm

³ With optional side bars ⁴ With Power Plus

 $^{\scriptscriptstyle 5}$ With 4PzS/400–500-Ah battery +75 mm; with 2PzS/250-Ah battery -75 mm

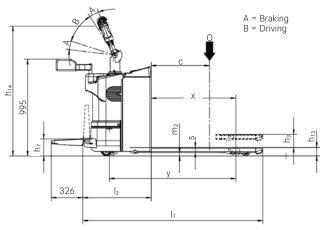
⁶ For compartment 70: +75 mm for 4PzS, +150 mm for 5PzS
⁷ +75 mm for backrest/side access
⁸ +55 mm for backrest/side access

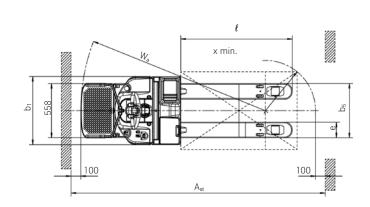


	STILL
	EXH-S 25/Li-lon
	Rear access/backrest/side access
	Electric
	Standing
	2500
	600
	905 ²
	1408 ²
	870
	1288/2082
	720/150
	Polyurethane
	Ø 230 x 90
	Ø 85 x 110 (Ø 85 x 85) 1
	2x Ø 125 x 60
	1x + 2/2(1x + 2/4)
	502/380
	125
	220
	1030/1115
	86
	2320 6.7
	1170 ^{6,7}
	720
	55/165/1150
	560
	35
	2793 ^{2, 5}
	2876 ^{2,5}
	2095 ^{2, 6, 8}
	10/12 (10/14) ⁴
	0.028/0.036
	0.066/0.072
	11/20
	Electromagnetic
	3.0
	1.5
	DIN 43535 3PzS
_	24/375 // Li-Ion 24/410
	290
_	0.51
	AC control
	69

OTU

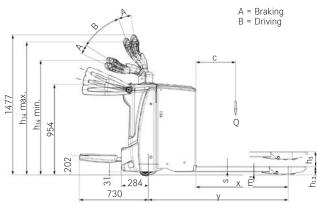
ECU-SF and EXH-SF Low Lift Pallet Trucks with Driver's Stand-on Platform Technical Drawings





Side view ECU-SF

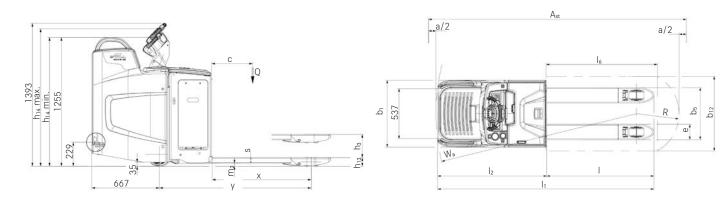
Top view ECU-SF



Side view EXH-SF

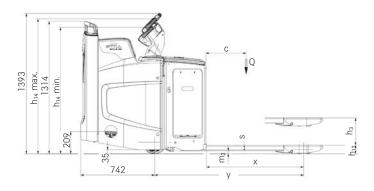
Top view EXH-SF

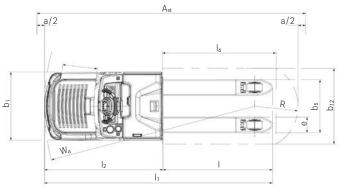




Side view rear entry EXH-S

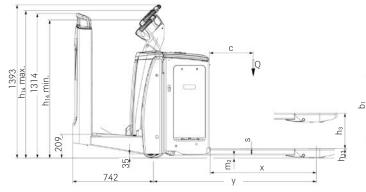
Top view rear entry EXH-S

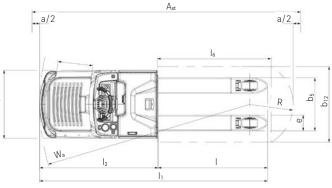




Side view side entry EXH-S

Top view side entry EXH-S





Side view backrest EXH-S

Top view backrest EXH-S




Always available: sufficient energy for long operating times and the possibility to change batteries



Ergonomic and intuitive operation: driving, lifting and steering processes can be controlled single-handedly by either left- or right-handed operators ¹



Up to 2,500 kg lifting capacity and an impressive top speed of 14 km/h $^{\rm 2}$



The innovative battery plug lock enables fast battery replacement, without the risk of jamming $^{\scriptscriptstyle 2}$



All-round safety: optional side guards can be easily and quickly lowered, keeping drivers safe and stable while providing optimal protection in all driving situations $^{\rm 1}$



Effective material handling: up to 2,000 kg lifting capacity and a maximum speed of 7.5 km/h $^{\rm 1}$



Adjustable side arms and air-sprung stand-on platform adjustable to individual driver weight $^{\rm 2}$



The colour display with language-independent symbols shows all of the important functions at a glance $^{\rm 2}$



Optimum view of the fork tips allows a high and safe handling performance²



Powerful on ramps: slanted chassis design enables powerful driving on ramps³



Increased operational hours thanks to fast interim charging with optional STILL Li-ion technology $^{\rm 2}$



A variety of access options and a stand-on platform cushioning that can be adjusted by rocker switch (+/-) $^{\scriptscriptstyle 3}$



Rear access for extra safety when loading and unloading, and when driving up ramps $^{\scriptscriptstyle 3}$



Backrest for frequent order picking, also optionally for all models an individually adjustable, air cushioned stand-on platform $^{\rm 3}$



Side access for longer transport distances³



Thanks to the height-adjustable STILL Easy Drive steering wheel, all functions can be operated with ergonomic controls by right- and left-handed operators without changing grip $^{\rm 3}$

High pallet reloading rate: compact size for quick and safe operation

Perfect ergonomics: easy entry and exit thanks to the only 170 mm high stand-on platform

Fast and safe: optional side guards can be opened and closed using just one hand

ECU-SF

The powerful ECU-SF low lift pallet truck by STILL features a hinged platform and a load capacity of 2,000 kg, making it the ideal choice for loading and unloading lorries and for transporting goods horizontally. This compact warehouse helper can be manoeuvred accurately and safely in narrow spaces. Its rounded forks can be easily threaded into pallets. This low-maintenance truck gets the job done reliably, from lightweight jobs over multiple shifts in the industrial sector to handling material in retail environments.

The chassis is covered with shock-resistant plastic, providing the robust truck with outstanding protection in harsh environments. With a height of only 170 mm, the platform of the ECU-SF is very low. This enables operators to quickly and safely get on and off the stand-on platform. The precise and intuitive electrical steering unit minimises operator fatigue and enables goods to be turned around fast. The optional side bars can be opened and closed using only one hand, keeping the driver stable and safe in any driving situation.

Superb handling performance: a top speed of 14 km/h and a maximum lifting capacity of 2,500 kg

Back-friendly: air-cushioned stand-on platform adjustable to individual weight with adjustable side arms

Powerful driving on ramps: hydraulically sprung support wheels for best traction

EXH-SF

Speed, ergonomics, compact design – the EXH-SF pallet truck with a hinged stand-on platform is the perfect combination of all these qualities. With a maximum lifting capacity of 2,500 kg and an impressive top speed of 14 km/h, the EXH-SF demonstrates superior handling power. The air-cushioned stand-on platform with integrated compressor keeps work back-friendly at all times. Due to its sprung support wheels the smart warehouse organiser crosses ramps comfortably, safely and with optimum traction. Furthermore, the EXH-SF helps to save valuable warehouse space: with a total width of just 720 mm, the pallet truck is narrower than a Europallet and can be manoeuvred precisely through the narrowest of aisles. Do you need a truck that is operational 24 hours a day? With the STILL Li-ion technology, even the shortest breaks are sufficient to charge the EXH-SF. As different battery sizes are available depending on your individual needs, any customer requirement as well as multi-shift operations can be realised.

EXH-S Low Lift Pallet Truck with Driver's Stand-on Platform Speeds things up. Safely.

Ergonomic back protection thanks to individually adjustable aircushioned driver's stand-on platform

High and flexible handling capacity: a maximum speed of 14 km/h and a lifting capacity of 2,500 kg

Safe handling in confined spaces thanks to a chassis that is only 720 mm narrow

Intuitive operating concept: height-adjustable STILL Easy Drive steering wheel provides easy-access control without having to change to grip



EXH-S

Efficient performance, safe and convenient operation, reliable flexibility - the EXH-S pallet truck combines all of these features to perfection. With a maximum lifting capacity of 2,500 kg, a swift top speed of 14 km/h and the ability to move two pallets at once thanks to the extra-long forks, the EXH-S features unrivalled performance. Thanks to the intuitive operating concept, you can rely on the height-adjustable STILL Easy Drive steering wheel with integrated display and rocker switches at all times. This feature ensures that left- and right-handed operators always have full control of all functions, without having

to change grip. The optional, individually adjustable, air-cushioned stand-on platform also provides optimal protection for the operator's back, even in the toughest applications. Speaking of applications, the EXH-S equips you for any storage situation and ensures you benefit from flexibility when it comes to configuration variants. All truck variants have an ultra-robust chassis. This provides extra protection for demanding ramp applications, for example. Those who choose the lithium-ion variant as an option can interim charge the battery at any time and benefit from maximum flexibility.



厳 Simply easy

- Smooth steering and intuitive operation of all functions for left- and right-handed operators with STILL Easy Drive steering wheel
- Easy access and optimal protection for the operator's back and joints: low access point and adjustable, air-cushioned stand-on platform with integrated compressor available as an option
- Optional built-in charger for decentralised charging at every power socket
- Optimal utilisation of storage space: compact dimensions and high manoeuvrability facilitate narrow working aisles

G Simply powerful

- Fast goods handling: up to 2,500 kg lifting capacity and an optional maximum speed of 14 km/h for the EXH-S 25
- Built for continuous operation: reliable and low-maintenance drive
- Swift, safe movement on ramps: high-powered drive and lift motor and 5-wheel chassis with sprung support wheels
- Instant charging: lithium-ion model achieves 50 percent charge level in only 30 minutes and is fully charged in only 90 minutes
- Withstands even the toughest applications: robust, durable chassis made from solid steel

🜒 Simply safe

- Simply work with precision thanks to unobstructed field of vision: free view mast and centrally positioned tiller
- Accidental roll-back impossible: automatic stop function even on ramps
- Fast and safe cornering: Curve Speed Control automatically adapts speed to the steering angle when cornering
- Only moves off once the operator is standing safely: optional foot sensor determines whether the feet are within the truck's contour
- Safe load handling in confined spaces thanks to compact dimensions

Simply flexible

- Suitable driving programmes for any application, from maximum handling power to optimal efficiency: ECO, BOOST or Blue-Q
- Ready for use at all times: battery capacities up to 500 Ah and optional STILL lithium-ion battery for round-the-clock availability
- Decentralised and flexible charging at any power socket with the optional built-in charger
- Flexibly configurable driver's cab for various main applications, from frequent ramp driving through to long transport distances: rear access, side access or backrest

🔊 Simply connected

- Versatile, flexible access control with FleetManager 4.x
- Fast service analysis and parametrisation of settings thanks to CAN bus interface
- Easy integration into material flow management system thanks to MMS provision



ECU-SF, EXH-SF and EXH-S Low Lift Pallet Trucks with Driver's Stand-on Platform Equipment Variants



		ECU-SF 20	EXH-SF 20	EXH-SF 25	EXH-S 20	EXH-S 25
	Integrated storage options	•	•	•	•	•
	Control element assembly suitable for both left and right-handed operators	•	•			
	LED-battery status display and operating hours meter	•	0	0	0	0
	Colour display and control unit for selecting the driving programme, including Blue-Q	_	•		_	
	Cold storage version	_	0	0	0	0
	Powerful three phase drive motor for very low maintenance costs	•	•	•	•	•
	Side protection bars	0	0	٠	_	_
eral	Side protection panel	_	_	—	•	•
General	Accessories bracket on the drive side	_	0	0	0	0
	Hinged platform	•	•	•	—	
	Mechanically sprung stand-on platform	•	•	_	•	_
	Air-sprung stand-on platform	_	0	•	0	•
	Air-sprung stand-on platform with built-in compressor for suspension adjustment	—	0	0	0	0
	Initial lift	•	•	•	•	•
	Adjustable DIN-A4 writing pad	—	0	0	0	0
	Preparation Material Management System (MMS) and data transfer	—	0	0	0	0
	Drive wheel tyres, polyurethane	•	•	•	•	•
	Drive wheel tyres, polyurethane, profiled	—	0	0	0	0
Tyres	Drive wheel tyres, solid rubber	0	0	0	0	0
Ţ	Drive wheel tyres, solid rubber, profiled	—	0	0	0	0
	Load roller tyres, polyurethane, single	•	•	•	•	•
	Load roller tyres, polyurethane, tandem	0	0	0	0	0
	Access authorisation (key)	•	•	•	•	•
	Access authorisation (digicode)	—	0	0	0	0
-	FleetManager: access authorisation, shock detection, reports	_	0	0	0	0
Safety	Curve Speed Control: speed reduction when driving around corners	—	•	•	•	•
Sa	STILL Combi tiller: variable tiller length for an adequate distance between driver and equipment	_	0	0	_	_
	Headlights	—	0	0	0	0
	STILL Safety Light	_	0	0	0	0
	Load backrest	—	0	0	0	0
	Sheet steel battery cover	_	•	•	•	•
	Battery compartment for battery up to 250 Ah, for changing batteries with a crane	•	0	0	_	_
	Battery compartment for 300–375 Ah battery, for changing batteries with a crane	0	•	0	•	•
	Battery compartment for 400–500 Ah battery, for changing batteries with a crane	_	0	0	0	0
	Battery compartment for battery up to 250 Ah, for changing batteries with a roller track and changing frame	_	0	0	_	_
Battery	Battery compartment for 300-375 Ah battery, for changing batteries with a roller track and changing frame	—	0	0	0	0
B	Battery compartment for 400-500 Ah battery, for changing batteries with a roller track and changing frame	—	0	0	0	0
	Battery compartment for battery up to 620 Ah, for changing batteries using a roller track and changing frame	—	—	—	0	0
	205 Ah STILL Li-Ion battery		0	0	0	0
	410 Ah STILL Li-Ion battery	—	0	0	0	0
	Built-in charger for Li-ion batteries	_	0	0	0	0

• Standard O Option — Not available



STILL GmbH Berzeliusstr. 10 22113 Hamburg Germany Tel.: +49 40 73 39 20 00 Fax: +49 40 73 39 20 01 info@still.de **For further information please visit**

www.still.eu

STILL is certified in the following areas: Quality management, occupational safety, environmental protection and energy management.



first in intralogistics